Introduction to:



Sistem Pengurusan Pembelajaran (SiPP) KPM



How to Login? My Profile My Learning **Course Player & Closed Caption Learn & Take Test** Digital Badges & e-Certificates **Learning Goal Settings Google Extension** (How to Download) **Mobile Application** Walkthrough **Frequent Answer Question** (FAQ)



How to login - First Time User



Selamat Datang ke Sistem Pengurusan Pembelajaran [SiPP]!

Assalamualaikum w.b.t. dan Selamat Sejahtera.

Selamat datang ke Sistem Pengurusan Pembelajaran [SiPP].

Kementerian Pendidikan Malaysia mempelawa anda menerokai dimensi pembelajaran baharu dan bersama-sama menguasai kompetensi digital aras tinggi melalui platform yang disediakan. Ia dilengkapi dengan Artificial Intelligence (AI) dan akses kepada lebih 20,000 kandungan berprestij termasuk pelbagai pensijilan yang diliktiraf.

Sukacitanya kami mengalu-alukan kedatangan seluruh warga pendidik memulakan pengembaraan pembelajaran tanpa sempadan, pada bila-bila masa, di mana sahaja menggunakan peranti masing-masing.

Akses kepada SiPP boleh dimuat turun ke peranti anda melalui Apple Apps Store dan Google Play Store dengan carian 'Percipio'.

Selamat Belajar!

Please log in at:

moeeduskillsacademy.percipio.com


Username: Admin2 or syazwan.salim@awantec.my Site Name (for mobile app): moeeduskillsacademy



If the above link expires, you can generate a new password.

For further assistance, please contact talent.customersuccess@awantec.my

For the first time users, the system send an initial welcome email. The email contains a link, which automatically signs in the user into SIPP when clicked on it.



How to Login - Forgot Password



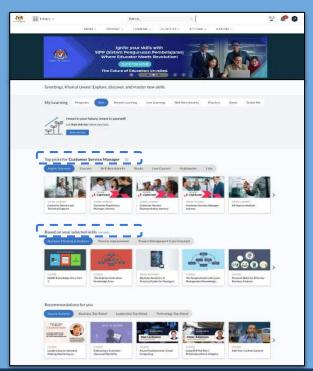
How to Login? **My Profile** My Learning **Course Player & Closed Caption** Learn & Take Test Digital Badges & e-Certificates **Learning Goal Settings Google Extension** (How to Download) **Mobile Application** Walkthrough **Frequent Answer Question**

(FAQ)



Select Your Job Roles & Preferred Skills

Sistem Pengurusan Pembelajaran (SiPP) is an Al-driven platform which the platform can display **personalized recommendations** according to your choice of job role and preferred skills.









My Profile- Homepage

My Learning module provides a **consolidated view** of key functionality to guide the user

- 1. Assignment
- 2. Learning Program
- 3. Role
- 4. Recent Learning
- 5. Live Learning
- 6. Skill Benchmarks
- 7. Playlists
- 8. Goals
- 9. Guide Me

All selected skills will appear here



A new **Tabbed UI** helps to organize content, provide structure, and minimize scrolling

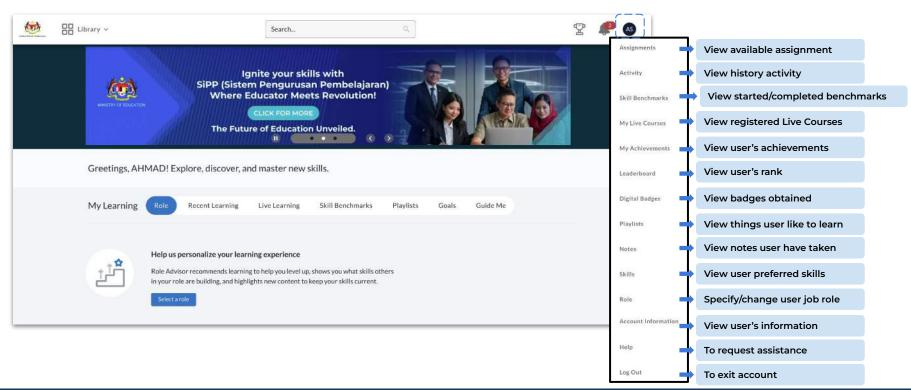
Suggested Skill Benchmarks by Sistem Pengurusan Pembelajaran (SiPP) that might interest users

System use job role data to provide personalized content recommendation

New content recommendations for courses receiving the highest rating

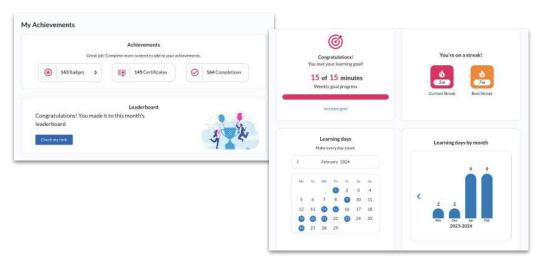
My Profile - Features Tab

Sistem Pengurusan Pembelajaran (SiPP) incorporates a user-friendly "My Profile" feature designed to enhance the overall user experience, providing seamless navigation.



My Profile - Achievements



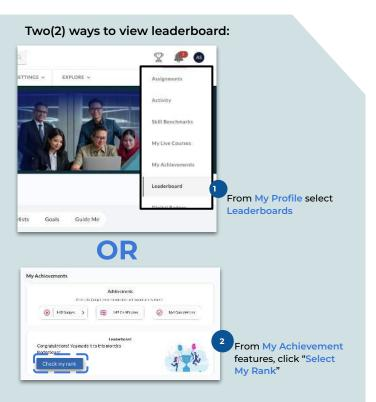


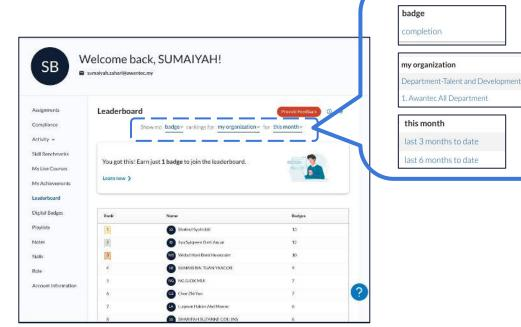
Watch your achievements grow with every content you complete in Percipio

- View collected achievement
- View your ranking
- Keep track of goals & streaks
- Analyze monthly learning trends

My Profile - Leaderboard

Users can see their rank among their colleagues within the organization.





Select which leaderboard you want to review; choose the three drop down menus for type, group, or time frame

How to Login?

My Profile

My Learning

Course Player & Closed Caption

Learn & Take Test

Digital Badges & e-Certificates

Learning Goal Settings

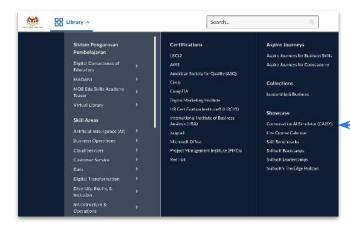
Google Extension (How to Download)

Mobile Application Walkthrough

Frequent Answer Question (FAQ)



My Learning - Content Search



The library section organizes the content by Skills

Areas, Certifications, Aspire Journeys and Showcase

Sistem Pengurusan Pembelajaran (SiPP) helps learner to find learning content easily

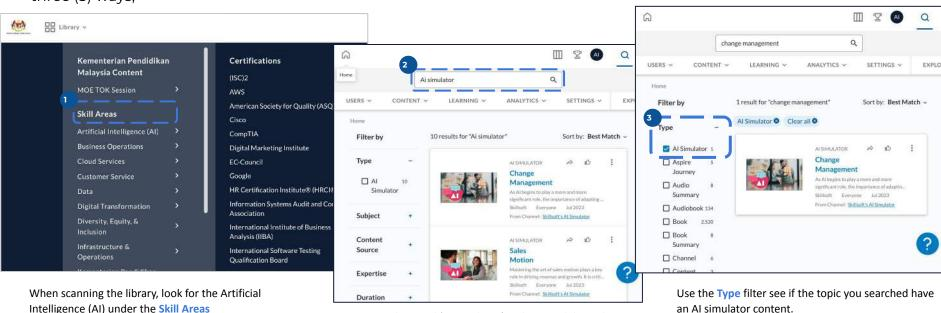


You can also search the content you like to learn by fill in the keyword in the search tab

Search...

My Learning - Al Simulator (1/2)

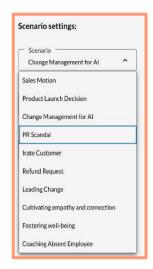
A scenario-based content generated by artificial intelligence (AI). User can practice a **real time scenario**, with an AI simulator. It then provides feedback of your response to the situation. User can find the AI simulator content in three (3) ways;

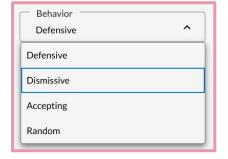


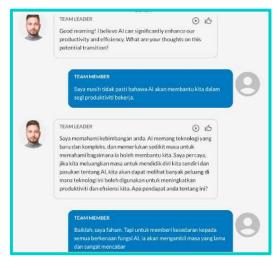
Enter a keyword 'Al simulator' in the Search box. The results show all Al simulator content

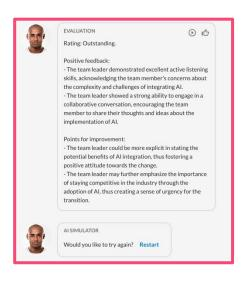
Find out more about AI Simulator here

My Learning - Al Simulator (2/2)











Select your scenario



STEP 2

Select the behavior for the Al



Review the scenario and begin the dialogue

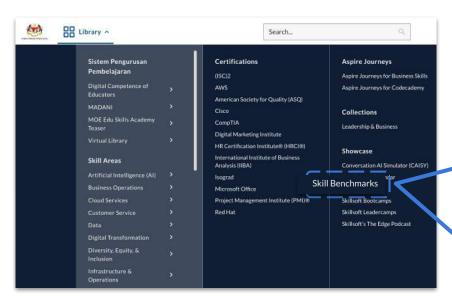


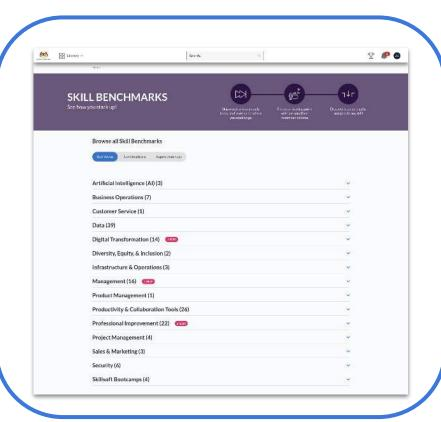
STEP 4

Review your proficiency level, strengths and areas of improvement

My Learning - Skill Benchmarks (1/3)

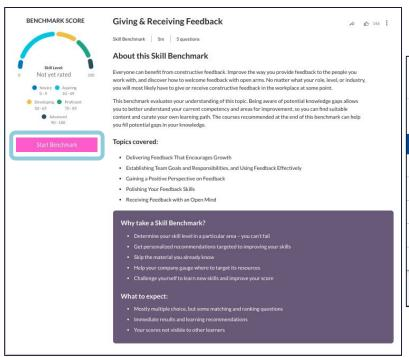
Skill Benchmarks allow you to rate your level of proficiency for a particular skill





My Learning - Skill Benchmarks (2/3)

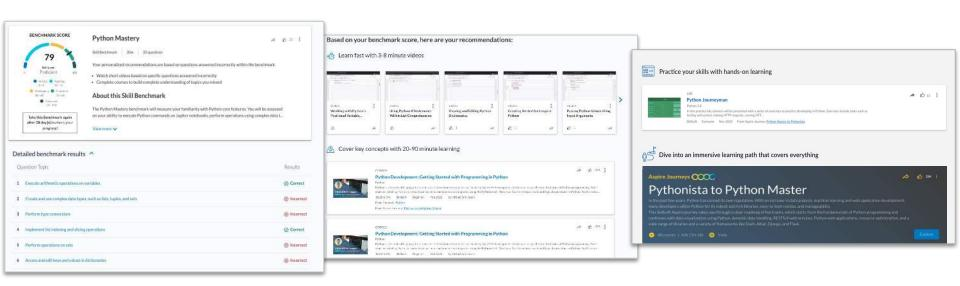
Skill Benchmarks use **multiple questions and answers** to assess proficiency in the specific skill and **create a personalized learning path** (based on your assessment).



Giving & Receiving Feedback Question 1 of 5
Question: What are the most effective approaches for delivering specific and actionable feedback?
Instruction: Choose all options that best answer the question.
Advising the employee to listen quietly and take notes while you give them the benefit of your greater experience
☐ Working to create a partnership and two-way conversation
Questioning whether the employee is genuinely committed to doing a good job
☐ Applying an 80:20 ratio of positive to negative comments
Describing the behavior you want to address, its impact, and the intent of the person you're providing feedback to
Save and Exit Submit Artswer

My Learning - Skill Benchmarks (3/3)

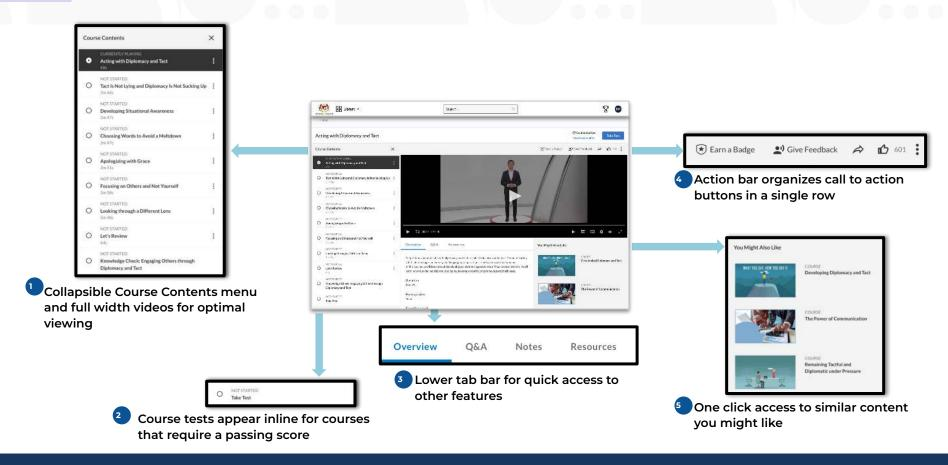
At the end of the test, Skill Benchmarks will **summarizes over learner performance** and links out to **recommendations** for all the question topics in the assessment.



How to Login? **My Profile** My Learning **Course Player & Closed Caption Learn & Take Test** Digital Badges & e-Certificates **Learning Goal Settings Google Extension** (How to Download) **Mobile Application** Walkthrough **Frequent Answer Question** (FAQ)



Courses Player



Closed Caption (CC)

Sistem Pengurusan Pembelajaran (SiPP) offers content in a variety of languages. You can **view closed captions in a different language** when playing an English course



- 1. Click on the 'CC' icon
- 2. Click on Caption Language
- 3. Choose your preferred language

There are **45 Languages** available for closed caption which includes **Bahasa Melayu**, **English**, **Tamil**, **Chinese**

How to Login? My Profile My Learning **Course Player & Closed Caption Learn & Take Test** Digital Badges & e-Certificates **Learning Goal Settings Google Extension** (How to Download)

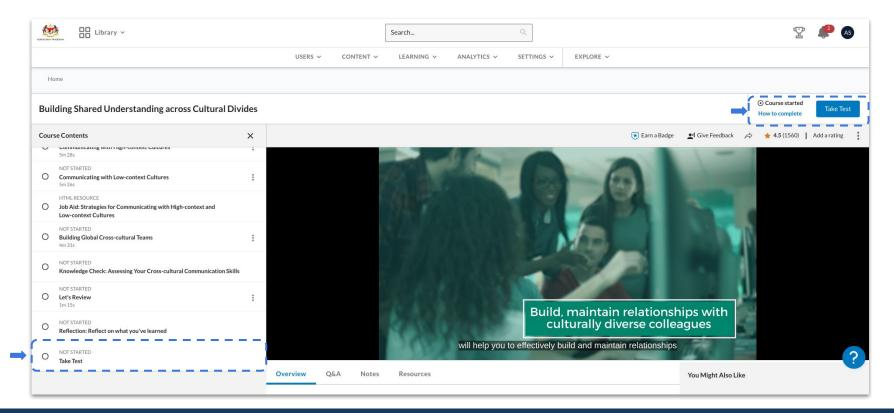
Google Extension
(How to Download)

Mobile Application
Walkthrough

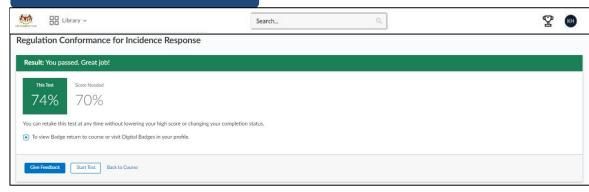
Frequent Answer Question
(FAQ)



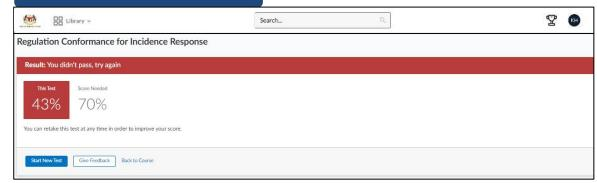
How To Take Test?



Example of Test Result (Passed)



Example of Test Result (Failed)



Your score will be displayed after the Test

How to Login?

My Profile

My Learning

Course Player & Closed Caption

Learn & Take Test

Digital Badges & e-Certificates

Learning Goal Settings

Google Extension (How to Download)

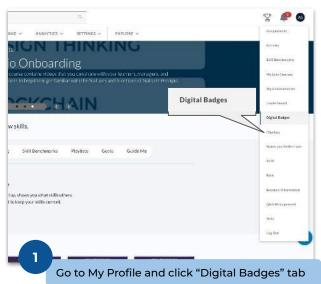
Mobile Application Walkthrough

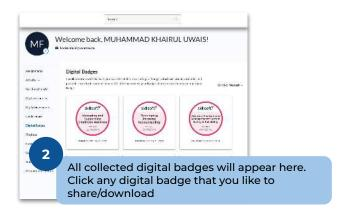
Frequent Answer Question (FAQ)



Digital Badges & e-Certificates - How to Download?

1. Digital Badges







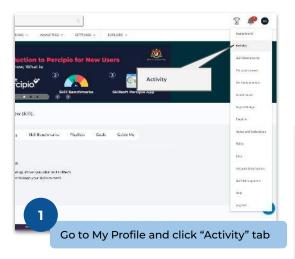
Info! When click on the digital badges that you want share/email/download, the system will direct you to another platform named

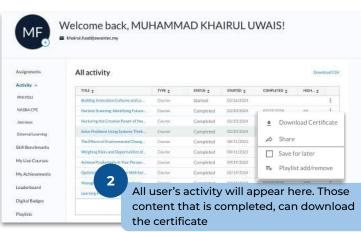
accredible. It is a safe

site

Digital Badges & e-Certificates - How to Download?

2. e-Certificate





Info!

User will only be able to download certificate only if they fully complete the learning (finish watching all the videos and reach at least minimum score)

Certificate is **only** available for courses

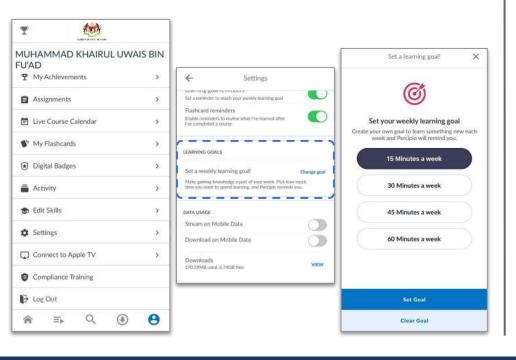


How to Login? **My Profile** My Learning **Course Player & Closed Caption Learn & Take Test** Digital Badges & e-Certificates **Learning Goal Settings Google Extension** (How to Download) **Mobile Application** Walkthrough **Frequent Answer Question** (FAQ)



Set Learning Goals

Via Mobile Device



Via Browser



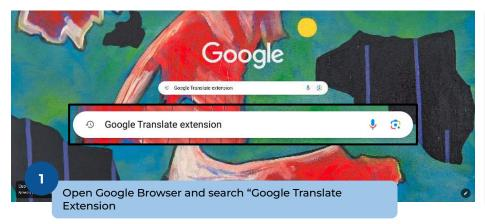


How to Login? My Profile My Learning **Course Player & Closed Caption** Learn & Take Test Digital Badges & e-Certificates **Learning Goal Settings Google Extension** (How to Download) **Mobile Application** Walkthrough **Frequent Answer Question**

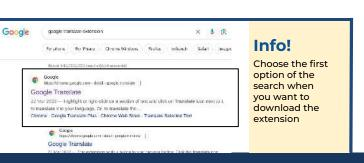
(FAQ)

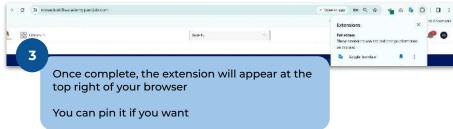


Google Translate Extension (GTE) - How to Download?

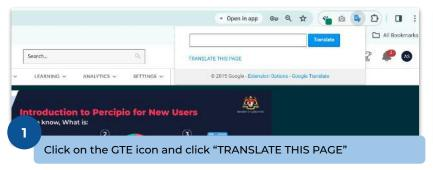








Google Translate Extension (GTE) - How to Use?

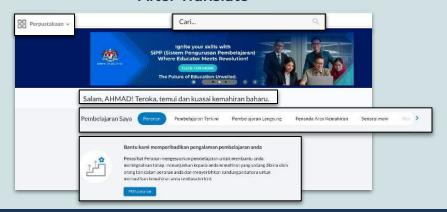




Before Translate



After Translate



How to Login? **My Profile** My Learning **Course Player & Closed Caption** Learn & Take Test Digital Badges & e-Certificates **Learning Goal Settings Google Extension** (How to Download) **Mobile Application** Walkthrough **Frequent Answer Question**

(FAQ)



Mobile App Walkthrough (1/2)

How to Download?



via Apple App Store





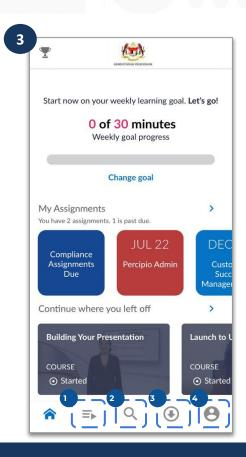
via Google Play Store

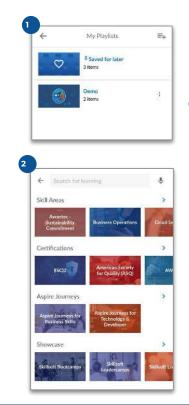


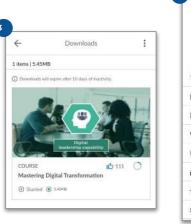




Mobile App Walkthrough (2/2)









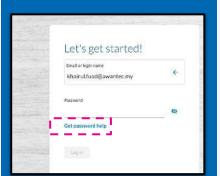
How to Login? **My Profile** My Learning **Course Player & Closed Caption** Learn & Take Test Digital Badges & e-Certificates **Learning Goal Settings Google Extension** (How to Download) **Mobile Application** Walkthrough **Frequent Answer Question** (FAQ)



Frequently Ask Questions

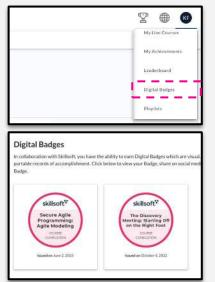
In this section, we will list out FAQ by the users to guide admin solve the common queries

How to Reset Password?



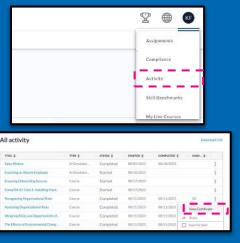
In the login page, after successfully entering your email ID, Click "Get password help"

How to Retrieve Digital Badges?



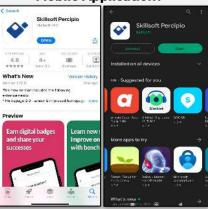
- In the homepage, go to My Profile -> Digital Badges
- 2. All available badges can be found in this section

How to Download Certificates?



- In the homepage, go to My Profile -> Activity
- Click more action button -> View Certificate
- 3. Certificate only available if the users passing the minimum score for the course

How to Download Percipio Mobile Application?



via Apple App Store

via Google Play Store

- Go to mobile/tab apps store
- 2. Search "Skillsoft Percipio"